

e-ISSN: 2582-5208 International Research Journal of Modernization in Engineering Technology and Science www.irjmets.com

STUDY THE PERFORMANCE OF NON-CONTACT INFRARED PYROMETER

Impact Factor- 5.354

Venkat Harish S*1, Vardhini C*2, Hema Latha K*3, Tulasi Ram N*4

^{*1,3,4}Dept. Of Mechanical Engineering, St. Martin's Engineering College, Hyderabad, India.

^{*2}Dept. Of Mechanical Engineering, Sanjay Gandhi Polytechnic, Ballari, India.

ABSTRACT

A pyrometer which describes the measurement by using thermopile and galvanometer, the Emission of energy in an insulated constricted band of wave-lengths focused at 8.8µ. These Radiations are insulated by sequential reproductions from quartz crystals. The set of radiations used by the device cataracts in a section of the infrared spectrum where the atmosphere is very opaque. Consequently, in utmost applications (meteorological and astronomical applications accepted) there is essentially no absorption in the optical lane. The technique of building temperature amounts is labeled. A new temperature ruler is engaged. Tabular columns are provided for dropping the interpretations to the regular centigrade gauge. The apparatus calculates the exterior hotness (when the emissivity of the exterior is well-known) without upsetting radiation relocation or convective heating and freezing at the exterior. Various presentations of the device are concentrated with exterior which radiate as black objects. Currently, we are facing the main metrological non-contact temperature calculation experiments are the emissivity improbability. By considering that we described in this paper related a pyrometer with emissivity effect retreating through the procedure of a measuring pattern with tracing complementary in which the radioactivity receiver is a valueless-pointer.

Keywords: Pyrometer, Thermopile, Infra-Red Spectrum, Radiation, Emissivity.

Volume:03/Issue:05/May-2021

I. **INTRODUCTION**

A pyrometer is a kind of distant recognizing thermometer recommended for recording the temperature of an apparent. Several kinds of pyrometers are already available in the market. In the recent norm, it's an object that from a distance measures the temperature of a apparent from the quantity of the thermal radiation it discharges, a procedure identified as pyrometer and occasionally radiometry. We have so many necessary things are to consider this infrared skill for the temperature measurement purpose. The reasons for selecting this kind as follows such as Accuracy, Safety, Contamination prevention and Durability. It mainly categorized into following types. The pyrometer established by Josieh Wedhgwood [1] involved small cylinders of clay (above) that shriveled, more or less, permitting to their temperature and continued the same extent when they cooled. By calculating those with a suitable scale Wedhgwood could consider the temperature inside his pottery kiln.

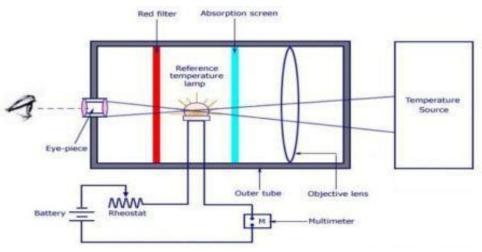


Fig 1: Optical Pyrometer



e-ISSN: 2582-5208 nology and Science

International Research Journal of Modernization in Engineering Technology and ScienceVolume:03/Issue:05/May-2021Impact Factor- 5.354www.irjmets.com

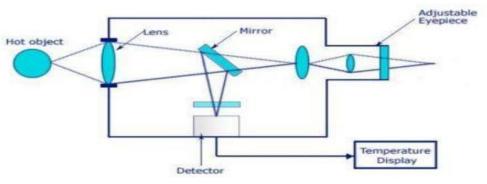


Fig 2: Radial Pyrometer

II. LITERATURE REVIEW

In the History of first pyrometer was developed by an English pottar Josieh Wedhgwood [1] (1730–1795), previous in the late 1770s or primarily 1780s. Now Wedhgwood knew that porcelain bonds when it is burned and the quantity of contraction based on the kiln temperature, so he supposed that he could simply determine the temperature of kiln by laying the particle of porcelain private calculating how much they could contraction (shrunk).

In an 1828 information related to the temperature calculation, Tomas Sthewart Thraill pronounces the indication: "It was establish, later repetitive trials, that the particles of clay constricted additional in identical ratio to the degree of heat connected to them, and forever retained this retrenchment; so that by spread over them when cold to a scale, an suggestion of the degree of heat was achieved."


Infrared ear thermometers (IRETs) [2] were comprehensively applied for the human parts temperature measurements purpose. For obtaining accurate results from this instrument is by adopting some standard measurements approaches. While selecting the IRETs proper care should consider.

Non- contact infrared thermometer performs [3] very quickly in measurements of human body temperature. It is non-offensive technique of temperature method and does not require purification. It gives effective performance for the children in recording the temperature values.

Recording the temperature values is significant tool [4] for the not feeling well people, it is basic step in the care centers. The measurement of temperature in accurately is one of the challenging by oral and rectal thermometers. The infrared temperatures are well good compare to other method. The Non-contact infrared thermometers (NCITs) are considered for measuring temperature speedily and non-offensively with minor cross-dirt threat.

Infrared thermal detection systems (ITDSs) [5] are using many places all over the world for temperature measurements for tourists and passengers in airport, railway stations and other places. Infrared thermal detection systems works quickly and it is not hazards to the people. This tool mainly used in the hospitals and other health care centers for analyzing the infections during unhealthy conditions.

Infrared thermal image scanners (ITIS) [6] are the extensive tool for temperature measurements in bulk manner. The prediction by Infrared thermal image scanners of tympanic temperature (37.8°C and 37.5°C)



(3.a) (3.b) Fig 3(a),(b): Old pyrometer with lever attachment to measure the reading



International Research Journal of Modernization in Engineering Technology and Science Volume:03/Issue:05/May-2021 **Impact Factor- 5.354** www.irjmets.com

III. WORKING PRINCIPLE

An IR thermometer is an instrument it detects the infrared radiation from component to calculate the temperature exist in object. We should member the some important points before using the IR thermometer ie., the component is clearly visible to IP thermometer. The presence of dust and waste particle which leads to inaccuracy in the results while sensing process by the sensor. It mainly calculating [8] the surface temperature only. Each thing is made up of particles. When all these particles are heated up, the concentration of their drive rises. This movement signifies charge dislocation and thus electromagnetic radiation is discharged. Only particles at absolute zero do not discharge IR. This is known as typical radiation. The band of this radiation varies from 0.7 to 1000 µm wavelength. Because of this reason, this radiation we are going to observe by the naked eye. Infrared thermometers [7] calculates the temperature with some considerable distance, the calculation is done by projecting the infrared rays over the objects. This method is also known as noncontacting measurement. The instrument is very compact and easy to carry for the testing.

The use of IR thermometer is increased in the recent years in the many sectors. The IR thermometers are made in the Japan scientifically produces the measurement reading from the internal temperature of the objects.

Characteristics [11] performance of the IR thermometers:

(1) Errors generation corresponding in the internal temperature of the IR thermometer.

- (2) Output signals form the IR thermometer is along the linear direction.
- (3) Fast Reaction of the output signals to alterations in the emissivity situation.
- (4) Influence of sky radiant remittance on the calculated external temperature.
- (5) Correction technique for the global exterior.

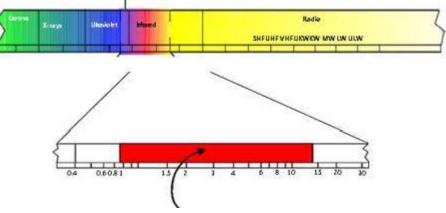


Fig 4: Radiation Wave lengths and Emissivity

IV. **RESULTS AND PERFORMANCE OF NON-CONTACT IR THERMOMETER**

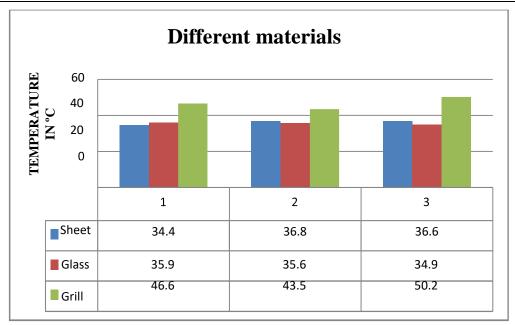
The measurements and calculations [9] are done by recording the temperature values by selecting the different places, objects and elements by considering the standard procedure. The following tables and graphs show the results.

Different materials (ºC) , Emissivity= 0.55		
Sheet	Glass	Grill
34.4	35.9	46.6
36.8	35.6	43.5
36.6	34.9	50.2

Table No. 1: Different material	Table	ferent materials
---------------------------------	-------	------------------

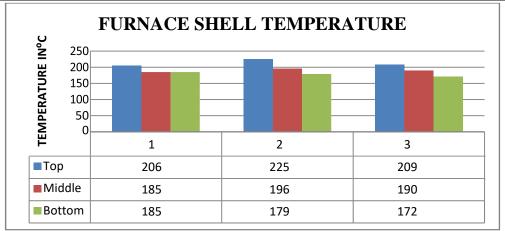


International Research Journal of Modernization in Engineering Technology and ScienceVolume:03/Issue:05/May-2021Impact Factor- 5.354www.irjmets.com



Graph 1: Different materials temperature Table No.2: Furnace Shell Temperature

Furnace Shell Temperature (ºC), Emissivity = 0.55		
ТОР	MIDDLE	воттом
206	185	185
225	196	179
209	190	172

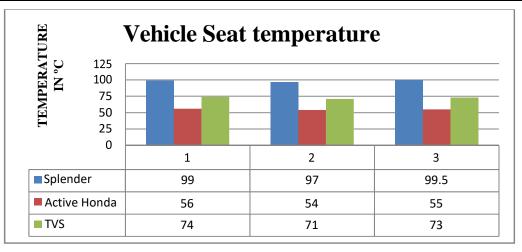


Graph 2: Furnace shell temperature **Table No.3:** Vehicle Seat temperature

Vehicle Seat temperature (ºC) , Emissivity= 0.55		
Splender	Active Honda	TVS
99	56	74
97	54	71
99.5	55	73

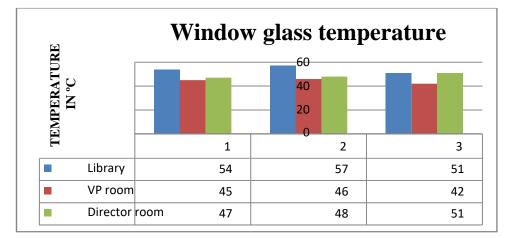


International Research Journal of Modernization in Engineering Technology and ScienceVolume:03/Issue:05/May-2021Impact Factor- 5.354www.irjmets.com



Graph 3: Vehicle Seat temperature

Table No.4: Window Glass Temperature		
Window glass temperature (°C), Emissivity= 0.55		
Library	VP room	Director room
54	45	47
57	46	48
51	42	51

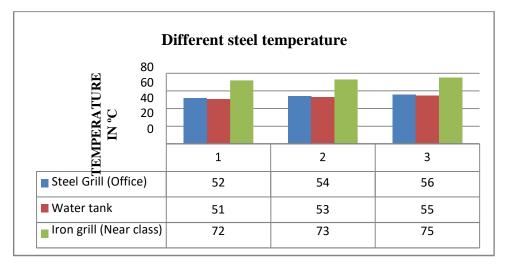


Graph 4: Window glass temperature **Table No.5:** Different steel temperature

Different steel temperature (ºC) , Emissivity= 0.55		
Steel Grill (Office)	Water tank	Iron grill (Near class)
52	51	72
54	53	73
56	55	75



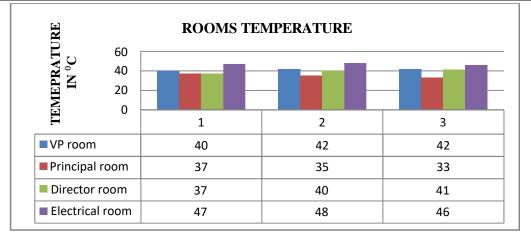
International Research Journal of Modernization in Engineering Technology and ScienceVolume:03/Issue:05/May-2021Impact Factor- 5.354www.irjmets.com



Graph 5: Different steels temperature

Table No.6: Rooms Temperature

Rooms temperature (ºC) , Emissivity= 0.55			
VP room	Principal room	Director room	Electrical room
40	37	37	47
42	35	40	48
42	33	41	46

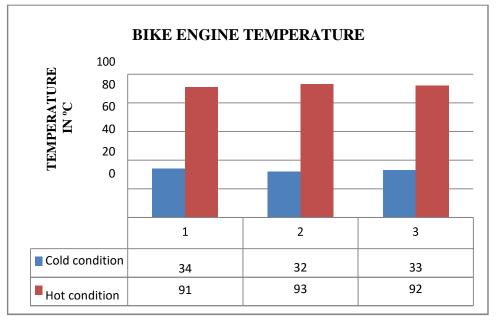


Graph 6: Rooms temperature Table No.7: Bike Engine

Bike engine (ºC) , Emissivity= 0.55		
Cold condition	Hot condition	
34	91	
32	93	
33	92	

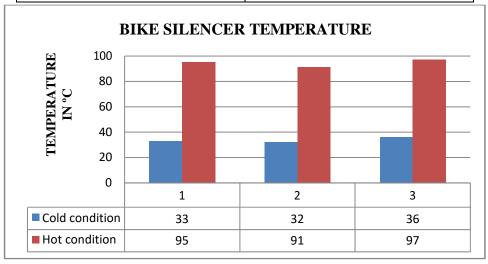


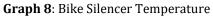
International Research Journal of Modernization in Engineering Technology and ScienceVolume:03/Issue:05/May-2021Impact Factor- 5.354www.irjmets.com



Graph 7: Bike engine Temperature Table No.8: Bike Silencer

Bike Silencer (°C), Emissivity = 0.55		
Cold Condition	Hot Condition	
33	95	
32	91	
36	97	





V. CONCLUSION

The non-contact Infrared calculations are sophisticated, it is well applicable in the field of engineering and have a wide scope in the research stream and in Industry sector also. In our practical work we check the working performance of the instrument as well as its working principle. The Infrared Pyrometer which provides the values at faster rate and more exact readings. And its maintenance, operating and conducting the experiment is also quit simple.



International Research Journal of Modernization in Engineering Technology and ScienceVolume:03/Issue:05/May-2021Impact Factor- 5.354www.irjmets.com

VI. REFERENCES

- [1] Josieh Wedhgwood "Pyrometer" Wedgwood Museum, Retrieved 23 August 2013 (1730–1795) https://www.bbc.co.uk/ history/historic_figures/wedgwood_josiah.shtml.
- [2] Pusnik, Igor Drnovsek, Janko Infrared ear thermometers (IRETs) D0i10.1088/0967-3334/26/6/016.
- [3] Non- contact infrared thermometer https://doi.org/10.1111/j.1365-2702.2010.03565.x Volume 20, Issue9-10.
- [4] Kay Wang, Peter Gill, Jane Wolstenholme, Christopher Р Price, Carl Heneghan, Matthew Thompson and Annette British General Practice 2014 Plüddemann Journal of 64(627) : e681e683. **DOI:** https://doi.org/10.3399/bjgp14X682045.
- [5] Angela L, Hewlett, Andre C, Kalil, Rahman A, Strum, Wesley G. Zeger DOI: https://doi.org/10.1086/659404 Published online by Cambridge University Press: 02 January 2015.
- [6] Patricia C. Priest, Alasdair R. Duncan, Lance C. Jennings, Michael G. Baker, Published: January 5, 2011 https://doi.org/10.1371/journal.pone.0014490.
- [7] The Infrared Thermometer in School Science: Teaching Physics with Modern Technologies Science.gov (United States) Girwidz, Raimund; Ireson, Gren, Physics Education, v46 n1 p64-72 Jan 2011.
- [8] Michalski, L.; Eckersdorf, K.; Kucharski, J.; McGhee, J. (2001). Temperature Measurement. John Wiley & Sons. pp. 162–208. ISBN 978-0-471-86779-1.
- [9] L. Micha1ski et al., "Temperature Calculation, 2nd Edition.(Wiley, 2001), pp. 403-404.
- [10] Ng, Daniel; Fralick, Gustave (2001). "Use of a multi-wavelength pyrometer in several elevated temperature aerospace applications". Review of Scientific Instruments. 72 (2): 1522. Bibcode: 2001RScI...72. 1522N. doi:10.1063/1.1340558.
- [11] Characteristics of infrared thermometers manufactured in Japan and calibration methods for sky radiant emittance International Nuclear Information System (INIS) Wang, X.; Horiguchi, I.; Machimura, T. 1993-01-01.